

# **AQUILA 36 SPORT**

\$399,000 Year: 2020 | Length: 35.96 ft | Hong Kong





# **AQUILA 36 SPORT**

#### **OVERVIEW**

Now for sale in Hong Kong, this 2020 Aquila 36 Sport is a rugged and sporty power catamaran that blends plentiful living spaces and qualities perfect for socialising. Offering the conveniences of a large monohull yacht including topside summer kitchen with double BBQ grills, the Aquila 36 has cockpit seating for over a dozen adults and two comfortable air-conditioned cabins with private en-suite heads, a total package ideally suited for weekend adventures in and around Hong Kong's many bays and islands.

Powered by efficient and reliable twin 300 horsepower Mercury Verado outboards, the Aquila 36 provides spirited performance and excellent fuel economy. Add its open water capabilities, wide stance and twin sponsons, the boat is remarkably stable making it exceptionally comfortable at speed or while at rest. Fitted with Aquila's Hydro-glide foil system, this particular Aquila 36 needs less power input to achieve planing speeds and enjoys markedly improved fuel economy as compared to a standard spec yacht. When entering or leaving your mooring, Mercury's joystick control makes maneuvering very easy at the touch of a finger.

This Aquila 36 motoryacht has had only one owner since new and is well presented and eager to find her new owner. Please contact us for a visit soon.

MEASUREMENTS		
	Length: 35.96 ft	
	Beam: 14.6 ft	
	Displacement: 14,770.97 lb	
PROPULSION		
	Engine No: 1	Engine No: 2
	Engine Make: Mercury	Engine Make: Mercury
	Engine Model: Verado V8	Engine Model: Verado V8
	Engine Year: 2020	Engine Year: 2020

Yachting Freedom since 1984

Engine Fuel Type: unleaded

Engine Power: 300HP



Engine Fuel Type: unleaded

Engine Power: 300HP

#### **BOAT DETAILS**

#### Deck

- Forward cockpit seating that comfortably seats 8, converts to two large sunbeds
- Helm station to starboard with comfortable seating for 2
- Passenger seating to port in line with helm station seating for comfort seating for 2
- Galley to starboard with Corian surface, 80 L/2.8 c ft fridge/freezer, storage, wash basin
- and AC power sockets
- Settee seating with folding table to port
- Insulated cooler and drain built into seating port
- Convertible seating aft that converts to sunbed, facing forwards or aft
- Seating to port and starboard outboard facing forwards
- Entire deck area self draining aft with additional scuppers forward
- Side boarding doors port and starboard with heavy duty hardware
- Gate to large aft swim platform
- Opening in windscreen and lower door for easy access to forward seating
- Anchor locker hatch with separate chain locker hatch
- Storage lockers forward in each hull with access from under forward seats
- Storage locker under floor in forward seating area
- Storage lockers under all aft seating
- Large aft hatches for access to equipment lockers
- Large aft hatch in swim platform for optional ladders
- Easy lift gas shocks for all large hatches
- Integrated targa arch
- Hardtop with two opening deck hatches
- All exterior upholstery designed and supplied by leading international company
- All upper deck furniture in FRP elevated off the floor for ease of cleaning and drainage

#### Hull and Deck



- Stainless-steel railings and handholds in AISI 316
- Custom built PVC rub rail with 316 stainless-steel insert offering all round protection
- Windscreen in tempered glass with custom aluminum frame
- Two variable speed windscreen wipers
- Anchor platform and roller in 316 stainless steel
- 10 x pop up mooring cleats in solid 316 polished stainless steel and thru bolted
- Deck fill plates in 316 stainless steel 1 x water 2 x fuel 2 x waste
- Emergency ladder
- LED navigation lights port, starboard, anchor and running light
- Port and starboard integrated side boarding gate with robust SS hardware
- Four LED drink holders for forward cockpit
- Six drink holders in deck salon area
- 30 amp shore power plug
- LED overhead lights in hardtop for settee and galley
- Sound system including 2 x speakers in forward seating area and 2 x speakers in arch
- Flag pole installed port aft quarter

#### Cabins

- V double berth in each cabin
- Memory foam mattresses
- Wood furniture in plywood with light wood composite laminate and matching hard wood trim
- Synthetic wear resistant flooring offering maintenance free natural look
- Side and ceiling panels upholstered
- Storage shelves, lockers and drawers
- Blinds for all windows
- LED overhead lights
- LED reading lights
- AC power sockets
- Deck hatch above each bed for ventilation
- Large hull windows bringing in a lot of light

#### Electrical

- Master control panel for 12 volt and shore power service at starboard Companion way hatch
- Remote battery master switches at panel
- Engine parallel control remote switch
- Two dedicated engine start batteries AGM 200 AH each located in aft locker
- Inverter/battery charger 120a/3000VA



- Volt meter and amp meter
- Digital tank monitor (water and waste)
- Galvanic isolator system
- Reverse polarity indicator
- Multi Zone Entertainment System Master Unit at Starboard Companionway

#### Fuel System

- Fully independent heavy gauge aluminum tanks totaling 1350 Liter/356 US G with gauge at helm station
- Manual fuel shut off valves
- Fuel tank vents
- Natural ventilation of locker plus forced air ventilation controlled from dash board
- Water and air tight bulkhead separating cabin area
- Mercury fuel filters
- Automatic fire suppression heat activated system with alarm monitors at helm station for fuel tank area

#### Options

- Standard hard top roof with 2 x manual opening hatches
- Bow Seating Canvas Cover- Black
- Aft Drop Down Canvas Door Enclosure (Recommended with Main Deck Aircon) Black
- Full height windscreen and side windows
- Windlass 12v 1000W with handheld control rope, chain, upgrade S/Steel anchor and Bridle
- Wireless remote for windlass
- Additional 200Ah House battery (Standard: 1 x 200Ah house battery)
- Raymarine 12' axiom pro s chart plotter with cpt-s thru hull transducer
- Raymarine Ray90 VHF Radio with Speaker and Antenna
- Raymarine AIS 700 with Antenna Coupling
- Starboard: Remove Seat and Add Module + 42L S/Steel Fridge/Freezer in place of pull out drawer
- Electric single burner induction cooktop installed at galley
- Air conditioning for both cabins (2x 6000 BTU)
- Fans in cabins
- Underwater lighting LED 4xBlue 60DEG 2500Lumen
- Premium Blue LED lighting Package
- Exterior seating upgraded to MOCHA ultra leather
- Fresh water deck wash-down at bow (installed in Anchor Locker)
- Generator Disel Fischer Panda 4.5KW (220V) with sound enclosure, remote control and designated 80L/21US Gal fuel tank (Power Management May Be Needed)
- Hydro-glide foil system, reducing planing speed and improving fuel economy



#### Disclaimer

The Company offers the details of this vessel in good faith but cannot guarantee or warrant the accuracy of this information nor warrant the condition of the vessel. A buyer should instruct his agents, or his surveyors, to investigate such details as the buyer desires validated. This vessel is offered subject to prior sale, price change, or withdrawal without notice.


#### **CONTACT INFORMATION**

Seen a Yacht you like? Contact our Hong Kong Team now to arrange your virtual viewing. We will be happy to step on board and host a video call with you, allowing you to look around the yacht in person and direct us to the features and areas which interest you the most. We are open, boat yards are open and independent surveyors are available in Hong Kong. We are ready to do business and can ship yachts to any region in the world. We look forward to hearing from you soon.





















# **AQUILA 36 SPORT**









HOW CAN WE HELP? E: brokerage@simpsonmarine.com T: +852 2555 8377